

Data Sheet

Thermostatic sensor RAS-C

Application



RAS-C 013G5015



RAS-C 013G5016



RAS-C 013G5023

The RAS-C radiator sensors are for use on Danfoss radiator valves in all central and district heating systems. The RAS-C sensors all limit the temperature maximum and minim be limited. On 013G5 temperature can be l

RAS-C sensors are self-actuating proportional controllers with a small P-band, designed for use in 2-pipe domestic heating systems.

RAS-C sensors are equipped with a snaplock connection, which ensures quick, firm and long lasting mounting onto the valve body, without the use of any tools.

All RAS-C sensors incorporates a frost protection setting.

The RAS-C sensors also provide the option to limit the temperature range. On 013G5016 both maximum and minimum setting temperature can be limited. On 013G5015 only the maximum temperature can be limited.

The RAS-C construction is particularly robust, with both end-stop strength limits and sensor bending force limits being substantially above the requirements of the European Standard EN 215.

Ordering and specifications

Туре	Sensor	Colour	Features	Setting range ¹⁾	Code no.
RAS-C 5015	Built-in	White	Temp. limitation min./max	15 - 28°C	013G5015
RAS-C 5016 ²⁾	Built-in	White	Temp. limitation min./max	8 - 28°C	013G5016
RAS-C 5023 2)	Built-in	Black/White	Temp. limitation	8- 28°C	013G5023
¹⁾ Temperatures stated for $Xp = 2K$, i.e. the valve is closed at 2 °C higher room temperature.					
2) Certified according to EN215					



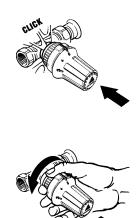
Data Sheet

Thermostatic sensor RAS-C

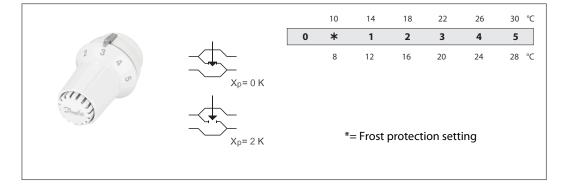
Mounting

The Danfoss snaplock connection is easy to mount and requires no use of tools, once the valve cover has been removed. The sensor is fitted to the valve by applying a gentle pressure.

When the sensor is in place, the snaplock connection is activated and the sensor has been correctly mounted. If dismounting and mounting are carried out again, the mechanism must be tightened manually by turning the tightening ring.

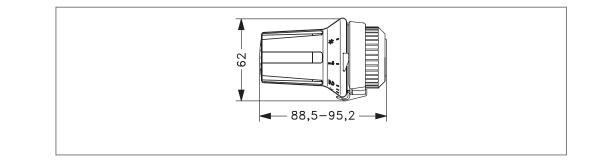


Setting the temperature



The required room temperature is set by turning the setting dial. The temperature scales show the correlation between scale values and the room temperature. The temperature values stated are for guidance only as the obtained room temperature will often be influenced by installation conditions. The temperature scales are stated according to European standards at $Xp = 2^{\circ}C$. This means that the radiator thermostats close at a sensor temperature which is $2^{\circ}C$ higher than stated on the temperature scales.

Dimensions

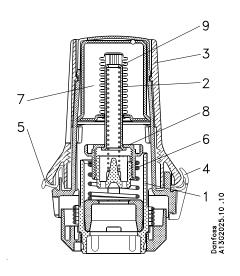




Data Sheet

Thermostatic sensor RAS-C

Design and function



- 1. Socket
- 2. Bellows
- 3. Setting handle
- 4. Setting mark
- 5. Limiter tab
- 6. Reset spring
- 7. Sensor medium
- 8. Spindle
- 9. Spring

Danfoss A/S Heating Solutions Haarupvaenget 11 8600 Silkeborg Denmark Phone:+45 7488 8000 Fax: +45 7488 8100 Email: heating.solutions@danfoss.com www.heating.danfoss.com

Danfoss can accept no responsibility for possible errors in catalogues, brochures and other printed material. Danfoss reserves the right to alter its products without notice. This also applies to products already on order provided that such alterations can be made without subsequential changes being necessary in specifications already agreed. All trademarks in this material are property of the respective companies. Danfoss and the Danfoss logotype are trademarks of Danfoss A/S. All rights reserved.